

AoB PLANTS

Open access - Research article

THIS ARTICLE IS PART OF A SPECIAL ISSUE ENTITLED 'ETHYLENE 2012'

SEPALLATA1/2-suppressed mature apples have low ethylene, high auxin and reduced transcription of ripening-related genes

Robert J. Schaffer^{1,2*}, Hilary S. Ireland¹, John J. Ross³, Toby J. Ling³ and Karine M. David²

¹ The New Zealand Institute of Plant and Food Research, Private Bag 92169, Auckland 1142, New Zealand

² School of Biological Sciences, University of Auckland, Private Bag 92019, Auckland 1142, New Zealand

³ School of Plant Science, University of Tasmania, GPO Box 252-55, Hobart, Tasmania 7001, Australia

Received: 29 May 2012; Revised: 30 November 2012; Accepted: 4 December 2012; Published: 13 December 2012

Citation details: Schaffer RJ, Ireland HS, Ross JJ, Ling TJ, David KM. 2013. SEPALLATA1/2-suppressed mature apples have low ethylene, high auxin and reduced transcription of ripening-related genes. *AoB PLANTS* **5**: pls047; doi:10.1093/aobpla/pls047

Abstract

Background and aims	Fruit ripening is an important developmental trait in fleshy fruits, making the fruit palatable for seed dispersers. In some fruit species, there is a strong association between auxin concentrations and fruit ripening. We investigated the relationship between auxin concentrations and the onset of ethylene-related ripening in <i>Malus</i> \times <i>domestica</i> (apples) at both the hormone and transcriptome levels.
Methodology	Transgenic apples suppressed for the <i>SEPALLATA1/2</i> (<i>SEP1/2</i>) class of gene (<i>MADS8/9</i>) that showed severely reduced ripening were compared with untransformed control apples. In each apple type, free indole-3-acetic acid (IAA) concentrations were measured during early ripening. The changes observed in auxin were assessed in light of global changes in gene expression.
Principal results	It was found that mature <i>MADS8/9</i> -suppressed apples had a higher concentration of free IAA. This was associated with increased expression of the auxin biosynthetic genes in the indole-3-acetamide pathway. Additionally, in the <i>MADS8/9</i> -suppressed apples, there was less expression of the <i>GH3</i> auxin-conjugating enzymes. A number of genes involved in the auxin-regulated transcription (<i>AUX/IAA</i> and <i>ARF</i> classes of genes) were also observed to change in expression, suggesting a mechanism for signal transduction at the start of ripening.
Conclusions	The delay in ripening observed in <i>MADS8/9</i> -suppressed apples may be partly due to high auxin concentrations. We propose that, to achieve low auxin associated with fruit maturation, the auxin homeostasis is controlled in a two-pronged manner: (i) by the reduction in biosynthesis and (ii) by an increase in auxin conjugation. This is associated with the change in expression of auxin-signalling genes and the up-regulation of ripening-related genes.

* Corresponding author's e-mail address: robert.schaffer@plantandfood.co.nz

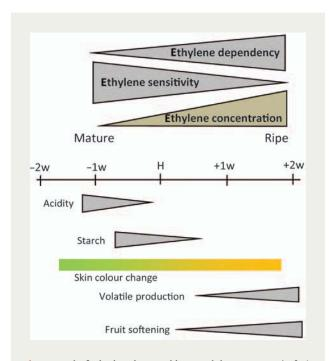
Published by Oxford University Press on behalf of the Annals of Botany Company. This is an Open Access article distributed under the terms of the Creative Commons Attribution License (http://creativecommons.org/licenses/by/3.0/), which permits unrestricted use, distribution, and reproduction in any medium, provided the original work is properly cited.

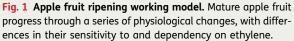
1

Introduction

Fruit ripening is associated with dramatic changes in fruit physiology. In Malus \times domestica (apple), ripening is associated with a respiratory climacteric and an increase in ethylene. This coincides with a conversion of starches to sugars, a reduction in fruit acids, a change in background skin colour from green to yellow, a softening of the flesh and an increase in flavour and aroma volatiles. If the effect of ethylene is removed, either by the use of 1-methylcyclopropene or through the suppression of genes associated with ethylene biosynthesis, many of these ripening changes are suppressed (Dandekar et al. 2004; Schaffer et al. 2007; Johnston et al. 2009). Using transgenic apple lines suppressed for a gene involved in ethylene biosynthesis, ACC OXIDASE 1 (ACO1), a model was proposed whereby increasing the concentrations of ripening-associated ethylene (type II) controls a sequential progression of events starting with starch/acid changes, followed by skin colour changes and culminating in flesh softening and aroma volatile production (Johnston et al. 2009) (Fig. 1).

While many ripening characters are dependent on ethylene, other developmental factors within the fruit can control early ripening events and it has been shown that MADS-box transcription factors are playing an important role in this process. The SEP4-like RIPENING





2

INHIBITOR (RIN) gene in tomato (Vrebalov et al. 2002) and the SEP1/2-like gene, FaMADS9, in strawberry have been shown to play a key role in the developmental control of fruit ripening (Seymour et al. 2011) as downregulation of these genes inhibits all ripening-related traits. In apple, we have recently shown that suppression of the SEP1/2-like genes MADS8/9 can also inhibit all ripening events (Ireland et al. 2013).

There is now a growing body of literature demonstrating the complex interaction of plant hormones with one another (Vandenbussche and Van Der Straeten 2007; Kuppusamy et al. 2009; Ross et al. 2011), which suggests that individual hormones do not act independently. The interactions between ethylene and auxin are complex and depend on both developmental stage and cell/ tissue type; for example, they are each able to induce the other's biosynthesis only in certain temporal and spatial contexts (Trainotti et al. 2007; Vandenbussche et al. 2012). It has previously been shown that in fruits which have ripening traits that are less dependent on ethylene (often referred to as non-climacteric fruits), auxin plays a role in inhibiting the fruit ripening effect. In strawberries, for example, removal of the seed from developing fruit can cause early ripening, which can be repressed by the addition of exogenous auxins (Given et al. 1988). The reduction of auxin concentrations before the initiation of ripening has been observed in a number of fruits, and has been suggested to be a prerequisite for ripening to occur (Given et al. 1988; Buta and Spaulding 1994; Purgatto et al. 2002; Zaharah et al. 2012). It has been proposed that this reduction in auxin concentration is controlled by the action of the GH3 class (group II) of auxin conjugation enzymes. Indeed, other non-climacteric fruits such as grapes (Bottcher et al. 2010) and capsicum (Liu et al. 2005) have high levels of GH3 expression at fruit maturity. Surprisingly, when capsicum GH3 is over-expressed in tomato, an ethylene-requiring fruit (climacteric), the fruit are able to ripen more rapidly when exogenous ethylene is applied (Liu et al. 2005). This demonstrates the complexity of auxin action, where different concentrations can lead to different physiological responses (Ross et al. 2011). In this case it points to low auxinfacilitating ethylene action. The expression patterns of the GH3 class of gene in apple are consistent with a low auxin requirement for ripening, where there is an increase in two GH3-like genes (GH3.1 and GH3.101) at fruit maturation (Devoghalaere et al. 2012).

While fruit ripening in many species has been shown to be controlled through ethylene, auxin and developmental pathways, the links between these pathways have not yet been established. In this study, the role of auxin in MADS8/9-suppressed apple fruit (MADS8/9as) was assessed by comparing free indole-3-acetic-acid (IAA) concentrations and the associated changes in gene expression at fruit maturity.

Methods

Apple tree growth conditions

All apple plants were grown in contained greenhouse conditions, with *Malus* × *domestica* 'Royal Gala' controls grown next to *M. domestica* 'Royal Gala' transformed with an antisense construct for the *MADS8* gene. In one line *MADS8as-9* both *MADS8* and *MADS9* homeologues were suppressed (Ireland et al. 2013) and it was subsequently named *MADS8/9as*. Flowers of both the 'Royal Gala' control and *MADS8/9as* were pollinated at 'full bloom' with pollen from 'Granny Smith'. When the 'Royal Gala' control fruit began to show a change in background skin colour, and representative fruit had a starch index of 1-2 (0-7 scale), all fruit were harvested for both genotypes.

Auxin concentration assessments

Tissues from each part of the apple (skin, cortex and core) were collected at fruit maturity and 2 weeks after harvest. All samples were frozen immediately in liquid nitrogen and stored at -80 °C. Free IAA concentration was assessed using methods described in Devoghalaere et al. (2012).

RNA extraction and mRNA-seq analysis

RNA was extracted from mature apples left to ripen for 4 days at 20 °C. Individual tissues from apple fruit (skin, cortex and core) were collected in liquid nitrogen and stored at -80 °C until needed. RNA extraction was conducted using the method described in Schaffer et al. (2007). RNA was cleaned using Qiagen cleanup columns as per the manufacturer's instructions. RNA from each tissue type was combined in equal quantities to produce a pool of 'Royal Gala' RNA and MADS8/9as RNA. Ten micrograms of the pooled RNA were sequenced at the Australian Genomics Resource Facility (Brisbane, Australia) using Illumina HiSeq 2000. These samples were two of a total of nine barcoded samples used in a single lane. A total of 7.8 and 8.1 M, 100-bp reads were obtained from the 'Royal Gala' pooled fruit tissue and the MADS8as pooled fruit tissue, respectively.

The frequency of gene expression was assessed using the ShortRead package (Morgan *et al.* 2009) in a bioconductor (Gentleman *et al.* 2004) using the statistical software package 'R'. A Pdict library of each of the sequencing reads was created using the 5–40 bp region of each of the 100-bp reads. Any Pdict library containing the ambiguous nucleotide 'N' in this region was removed before analysis. A sequence frequency was obtained for each *Malus* × *domestica* gene model (Velasco *et al.* 2010) for each Pdict library. Frequencies were normalized by dividing the number of reads by the total number of reads in each cleaned Pdict library and dividing by the length of the predicted gene, giving a value of RPMK (reads per million per kb). Four of these key genes were confirmed using qPCR [see Additional Information 1].

Results

Auxin concentration during fruit maturation

Suppression of MADS8/9 causes delayed ripening; one line MADS8/9as is particularly severe. To assess the concentrations of auxin in mature to ripe apples, 'Royal Gala' control and MADS8/9as apples were harvested 2 weeks before the 'Royal Gala' apples reached maturity, at maturity and 2 weeks after harvest. Free IAA in MADS8/ 9as apples was considerably higher, and had a more constant level than those observed in 'Royal Gala' at all time points (Fig. 2). In 'Royal Gala' tissue, IAA dropped towards harvest and then increased as ripening progressed. This drop in IAA was not observed in the MADS8/9as fruit.

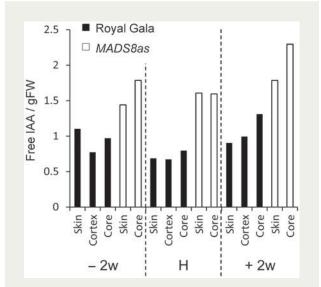


Fig. 2 Free auxin content in mature *MADS8/9as* and 'Royal **Gala' apples.** Changes in free IAA content (ng g^{-1} fresh weight; FW) in different tissue zones of the fruit (core, cortex, skin), 2 weeks before full maturity (-2w), at maturation (H: harvest) and at an early stage of ripening (+2w: +2 weeks). Measurements were performed on a pool sample of 10 fruit.

Transcriptome analysis of auxin-related genes

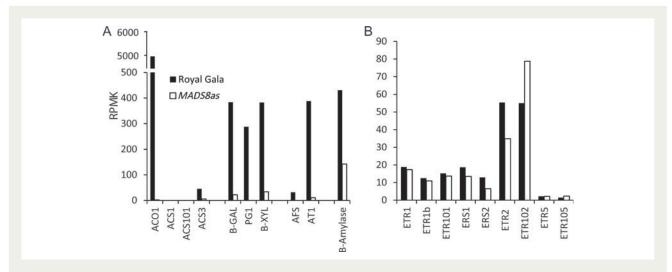
Transcriptional changes occur before phenotypic changes; therefore an early ripening time point (4 days following harvest) was chosen for transcriptomic analysis. Using the predicted gene models from the apple genome (Velasco et al. 2010), expression levels were calculated based on frequency of sequence reads [see Additional Information 2]. Expression levels of key ripening genes were compared. These included the ethylene biosynthesis gene ACC OXIDASE1 (ACO1), ACC SYNTHASE 1 (ACS1), cell wall hydrolyases POLYGALACTURONASE1 (PG1), β -GALACTOSIDASE1 (β -GAL1), and flavour biosynthesis genes α-FARNESENE SYNTHASE1 (AFS), ACYLTRANS-FERASE1 (AT1). The levels of expression of all these genes were consistent with an 'early ripening' stage of development in 'Royal Gala' (Fig. 3A). All of these key genes had a higher expression in the 'Royal Gala' control compared to the MADS8/9as fruit.

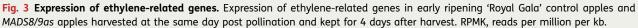
It has been postulated that, in plants, production of 1-aminocyclopropane-1-carboxylic acid (ACC) by ACC SYNTHASE (ACS) is the rate-limiting step in ethylene biosynthesis (Argueso *et al.* 2007). In 'Royal Gala', fruit ripening is associated with an initial increase in ACS3, followed by a sustained increase in ACS1 (Wang *et al.* 2009). In the MADS8/9as apples, there was a much lower level of ACS3 than in 'Royal Gala' (Fig. 3A), and no detectable transcripts of ACS1 compared with low expression in 'Royal Gala'. The ethylene receptors *ETHYL-ENE RESPONSE SENSOR 1 (ERS1)* and *ETHYLENE RESPONSE* 2 (*ETR2*), which have been shown to be induced by ethylene (Ireland *et al.* 2012), had low expression in both fruit at this time point (Fig. 3B).

4

Expression of auxin homeostasis genes from apple

While the ethylene biosynthesis and response pathway in ripening apples has been well characterized, the auxin biosynthetic genes in apple fruit have not. Two pathways have been proposed for the production of IAA: a tryptophan (Trp)-dependent pathway and a Trp-independent pathway (Normanly et al. 1993). The genes involved in the Trp-independent pathway have not been described, while the Trp-dependent pathway is better understood. The production of IAA from Trp can potentially take three routes in plants: (i) the CYP79B2/B3 pathway (CRYTOCHROME P450 79B2/79B3), which is specific to Brassicaceae (Zhao et al. 2002); (ii) the TAA1-YUC pathway (TRYPTOPHAN AMINOTRANS-FERASE OF ARABIDOPSIS 1/YUCCA), in which TAA1 (or TAR, TAA-RELATED proteins) is responsible for the production of indole-3-pyruvic acid (IPyA) and YUCs function downstream in a series of reactions to convert IPyA into IAA (Stepanova et al. 2011); (iii) the indole-3-acetamide (IAM) pathway, for which the enzyme responsible for the conversion from Trp to IAM is not known but conversion from IAM to IAA involves the enzyme INDOLE-3-ACETAMIDE HYDROLASE (AMI) (Nemoto et al. 2009). Genes were mined from the TAA1-YUC and IAM pathways by comparing the apple gene models to the closest Arabidopsis thaliana (Arabidopsis) homologues. As the apple genome results from an ancient duplication, it is common to find two homologous genes that align closely in a phylogenetic tree. When homologous genes were identified, we followed the naming convention used by Devoghalaere et al. (2012). In apple there are four putative TAA1/TAR





genes and eight putative YUC genes from the TAA1-YUC pathway (Table 1), all of which have low expression in mature apple fruit (Fig. 4A). In the IAM pathway, we identified two putative homologues for AMI: AMI1 and AMI101 (Table 1), which are both expressed highly in mature apples (Fig. 4B), suggesting that this is the predominant pathway for IAA in mature apple fruit. Expression of the AMI genes is higher in the MADS8/9as apples than in the control, possibly explaining the high concentrations of IAA in the MADS8/9as fruit.

Other auxin homeostasis genes previously mined from the apple genome (Devoghalaere *et al.* 2012) were screened for differences in expression (Fig. 4B). These included the transport genes (*PIN*) and conjugation enzymes (*GH3*). From these gene families, there was a higher level of *PIN4* and *PIN7* expression in the *MADS8/ 9as* fruit and higher amounts of *GH3.1* and *GH3.101*-conjugating enzymes in the 'Royal Gala' control.

Expression of auxin-signalling genes

Auxin-related signalling genes previously mined from the apple genome (Devoghalaere et al. 2012) were screened for differences in expression (Figs 4D and 5). While many of these auxin-signalling genes showed very similar expression patterns between the MADS8/ 9as apples and 'Royal Gala' controls, a few showed high expression levels (>10 RPMK) and a significant change in expression. All the perception genes appeared to be up-regulated in the MADS8/9as apples, with AUXIN BINDING PROTEIN 1 (ABP1) and AUXIN SIGNALING F-BOX

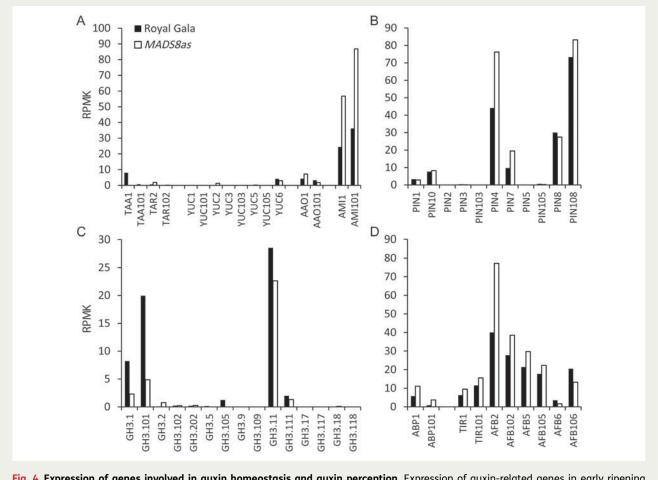
Gene name	Linkage group	Accession
TAA1	16	MDP0000616079
TAA101	13	MDP0000310220
TAR2	6	MDP0000267098
TAR102	14	MDP0000203835
YUC1	12	MDP0000228434
YUC101	15	MDP0000126406
YUC 2	2	MDP0000719430
YUC 3	13	MDP0000437311
YUC 103	17	MDP0000471028
YUC 5	5	MDP0000727457
YUC 105	10	MDP0000155609
YUC 6	15	MDP0000468914
AMI1	4	MDP0000295299
AMI101	12	MDP0000872599

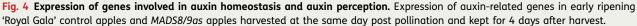
2 (AFB2) having a 1.9-fold increase in expression (Fig. 4D). At the transcriptional regulation level for the ARF/IAA class of genes, IAA113 showed a 15.8-fold up-regulation in expression in the MADS8/9as apples and IAA107 showed a 9.6-fold up-regulation in 'Royal Gala' fruit (Fig. 5). ARF1 and ARF9 showed 2.3- and 2.1-fold higher expression in the MADS8/9as fruit, respectively, while ARF15 showed a 2-fold increase in 'Royal Gala'.

Global changes in expression patterns of other genes

The severe ripening inhibition phenotype in *MADS8/9as* fruit compared with 'Royal Gala' was also observed at the transcriptional level, with many ripening-related genes such as the cell wall genes *PG1* and β -*GAL1*, and aroma volatile genes *AFS* strongly up-regulated in the 'Royal Gala' controls compared with the *MADS8/9as* fruit (Fig. 3). To identify other genes that were potentially involved in ripening, the expression levels of genes from the two lines were compared.

Of the 95 216 gene models for apple, 2650 were more than 2-fold up-regulated in the 'Royal Gala' apples, and 5675 more than 2-fold up-regulated in MADS8/9as apples [see Additional Information 2]. When the most extreme changes were considered, there was a >10-fold change in expression. In the 'Royal Gala' apples, 146 genes were up-regulated to this level; many have been previously published as ripening related [see Additional Information 3]. When grouped into general classes based on homology, the largest group would be genes involved in secondary metabolism, such as the aroma volatile genes ALCOHOL DEHYDROGENASE (ADH) and LIPOXYGENASE (LOX), as well as the cell-wall-related genes (some already described in the previous section; Table 2). A total of 105 genes up-regulated in the MADS8/9as fruit included a large class of photosynthetic genes (Table 2). It is likely that rather than being up-regulated, these genes are down-regulated in the early ripening 'Royal Gala' apples. Consistent with the high concentrations of IAA, also within the up-regulated genes in the MADS8/9as apples is a GIB-BERELLIN 20 OXIDASE biosynthesis enzyme (Lemaire-Chamley et al. 2005). In addition, dehydration genes are differentially expressed. This is not surprising, as the apples were sampled following 4 days at room temperature. What is of interest is that two different sets of dehydration-related genes were affected in the MADS8/9as apples compared with the 'Royal Gala' controls, suggesting that the two fruit lines have distinct pathways of coping with water loss following harvesting.





Discussion

In many fruit species, ripening is controlled through ethylene and/or auxin concentrations. Recent studies are beginning to establish a link between these two hormones through the conjugation of free IAA by the GH3 family of enzymes (Liu et al. 2005). The lack of ripening observed in the MADS8/9as apples has previously been linked to a low ethylene production, with concentrations of ethylene barely detectable in the MADS8/9as fruit, similar to the ACO1 knockout apples (Ireland et al. accepted). Here we present data that may suggest a second way in which ripening is inhibited in these fruit, through the maintenance of high auxin concentrations. The suppression of the MADS8/9 genes results in high auxin concentration, at amounts similar to those observed in rapidly expanding apple fruit (Devoghalaere et al. 2012). Molecular analysis presented here suggests that this is achieved by a combination of a high level of expression of auxin synthesis genes and a lack of expression of the auxin-conjugating enzymes GH3.1 and GH3.101.

There is now a growing body of literature showing that hormones do not act independently of one another, with strong interactions between auxin and ethylene, and auxin and gibberellins (Ross et al. 2011). The auxin relationship with ethylene is complex and, so far, models of interaction have been established during vegetative growth (Ross et al. 2011; Vandenbussche et al. 2012). Low auxin concentrations seem to be required at the onset of ripening to promote ethylene action; this might seem counterintuitive, as auxin has also long been known to promote ethylene biosynthesis (Nakagawa et al. 1991; Liang et al. 1992). However, an analogy can be made to the leaf abscission process, where auxin and ethylene have opposite effects, i.e. ethylene will promote abscission, while auxin will delay it (Bleecker and Patterson 1997). The generally accepted model is that a basipetal IAA flux through the abscission

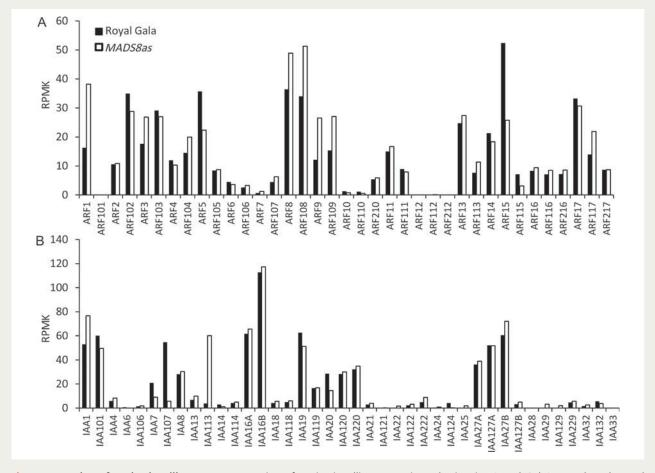


Fig. 5 Expression of auxin-signalling genes. Expression of auxin-signalling genes in early ripening 'Royal Gala' control apples and *MADS8/9as* apples harvested at the same day post pollination and kept for 4 days after harvest.

zone, i.e. maintaining high IAA concentrations, prevents abscission by rendering the abscission zone insensitive to ethylene (Roberts *et al.* 2002).

The synthesis of auxin in Arabidopsis has been mapped to three pathways, one that appears to be specific to Brassica species. There are few studies in the literature that examine the pathways that regulate auxin concentration in fruits. In this study, based on expression patterns it appears that, in the Trp-dependent pathway, auxin synthesis in apple fruit is through the IAM pathway. This is consistent with a microarray experiment performed on developing tomato fruit that showed that a tomato AMI-like gene is up-regulated in expanding tomato locular tissue (Lemaire-Chamley et al. 2005), and this pathway is the dominant pathway in developing pea pods (Tivendale et al. 2012). An earlier report looking specifically at AMI activity in different tissues of trifoliate orange led to the conclusion that the IAM pathway for auxin biosynthesis was occurring in the very young fruit of *Poncirus trifoliata* but only transiently (Kawaguchi *et al.* 1993).

This study suggests that in apple the MADS box, SEP class of genes can regulate the concentrations of IAA, either directly or indirectly. In untransformed 'Royal Gala', the expression pattern of MADS8/9 shows high expression early in fruit development, which then decreases as the fruit expands. The expression then increases as the fruit matures (Ireland et al. accepted). Auxin concentrations in 'Royal Gala' apples show an inverse correlation to this expression pattern, peaking during the cell expansion phase (Devoghalaere et al. 2012). Interestingly, down-regulation of the homologue of MADS8/9 in tomato, TM29, led to the production of parthenocarpic fruit (Ampomah-Dwamena et al. 2002). While IAA content had not been measured in the fruit, one possibility would be that parthenocarpy might result from high auxin concentration. While this is a new observation for SEP gene function, other MADS box genes have been shown to affect auxin local

Table 2 Summary of mRNA-seq gene classes.

	>10-fold induced	>10-fold induced
	'Royal Gala'	MADS8as-9
Cell wall	11	0
Secondary metabolism	64	13
Allergen	6	0
Regulation	5	7
Hormone	8	2
Auxin	8	1
Gibberellins	0	1
Transcription factor	4	6
Dehydration	5	6
Photosynthesis	0	16
Others	43	55

concentration indirectly by affecting the auxin transporter, PIN1, during silique maturation (Sorefan *et al.* 2009). The data showed that a local low auxin concentration is required for dehiscence of the Arabidopsis silique valves at pod maturity (Sorefan *et al.* 2009).

Conclusions and forward look

This study demonstrates a strong link between the *MADS8/9* gene and a low auxin concentration through transcriptional control of biosynthesis and conjugating enzymes at fruit maturation. This will be an additional ripening inhibition signal and ties in with the lack of ripening phenotype in these apples. Future work is needed in apples to establish how ethylene interacts with auxin during the ripening process.

Additional information

8

The following additional information is available in the online version of this article –

File 1. qPCR confirmation of mRNA-seq results of four key genes mentioned in this study.

File 2. mRNA-seq-based expression of the different apple gene models in mature 'Royal Gala' apples and *MADS8/9as* harvested at the same time post pollination.

File 3. Table of genes showing a 10-fold change in gene expression between 'Royal Gala' control and *MADS8/9as* apples.

Sources of funding

This work was funded by the New Zealand Ministry of Science and Innovation FRST contract C06X0705; Pipfruit, a juicy future; and by the Faculty Research Development Fund of the University of Auckland.

Contributions by the authors

R.J.S. and K.M.D. mined the genes, analysed the expression patterns, performed extraction for IAA measurements and co-wrote the paper. H.S.I. undertook the molecular experimentation. J.J.R. and T.J.L. measured the auxin concentrations.

Acknowledgements

We thank Monica Dragulescu and G. Wadasinghe for caring for the transgenic apple plants.

Conflict of interest statement

None declared.

Literature cited

- Ampomah-Dwamena C, Morris BA, Sutherland P, Veit B, Yao J-L. 2002. Down-regulation of TM29, a Tomato SEPALLATA homolog, causes parthenocarpic fruit development and floral reversion. Plant Physiology 130: 605–617.
- Argueso CT, Hansen M, Kieber JJ. 2007. Regulation of ethylene biosynthesis. Journal of Plant Growth Regulation 26: 92–105.
- Bleecker AB, Patterson SE. 1997. Last exit: senescence, abscission, and meristem arrest in Arabidopsis. *The Plant Cell Online* 9: 1169–1179.
- Bottcher C, Keyzers RA, Boss PK, Davies C. 2010. Sequestration of auxin by the indole-3-acetic acid-amido synthetase GH3-1 in grape berry (Vitis vinifera L.) and the proposed role of auxin conjugation during ripening. Journal of Experimental Botany 61: 3615–3625.
- Buta J, Spaulding D. 1994. Changes in indole-3-acetic acid and abscisic acid levels during tomato (*Lycopersicon esculentum* Mill.) fruit development and ripening. *Journal of Plant Growth Regulation* 13: 163–166.
- Dandekar AM, Teo G, Defilippi BG, Uratsu SL, Passey AJ, Kader AA, Stow JR, Colgan RJ, James DJ. 2004. Effect of down-regulation of ethylene biosynthesis on fruit flavor complex in apple fruit. *Transgenic Research* **13**: 373–384.
- Devoghalaere F, Doucen T, Guitton B, Keeling J, Payne W, Ling T, Ross J, Hallett I, Gunaseelan K, Dayatilake G, Diak R, Breen K, Tustin DS, Costes E, Chagne D, Schaffer R, David K.
 2012. A genomics approach to understanding the role of auxin in apple (*Malus × domestica*) fruit size control. *BMC Plant Biology* 12: 7.
- Gentleman R, Carey V, Bates D, Bolstad B, Dettling M, Dudoit S, Ellis B, Gautier L, Ge Y, Gentry J, Hornik K, Hothorn T, Huber W, Iacus S, Irizarry R, Leisch F, Li C, Maechler M, Rossini A, Sawitzki G, Smith C, Smyth G, Tierney L, Yang J, Zhang J. 2004. Bioconductor: open software development for

computational biology and bioinformatics. *Genome Biology* **5**: R80.

- Given NK, Venis MA, Gierson D. 1988. Hormonal regulation of ripening in the strawberry, a non-climacteric fruit. *Planta* 174: 402–406.
- Ireland HS, Guillen F, Bowen JH, Tacken E, Putterill J, Schaffer RJ, Johnston JW. 2012. Mining the apple genome reveals a family of nine ethylene receptor genes. Postharvest Biology and Biotechnology 72: 42–46.
- Ireland HS, Yao JL, Tomes S, Sutherland PW, Nieuwenhuizen N, Gunaseelan K, Winz RA, David KM, Schaffer RJ. 2013. Apple SEPALLATA1/2 like genes control fruit flesh development and ripening. The Plant Journal, doi:10.1111/tpj.12094.
- Johnston JW, Gunaseelan K, Pidakala P, Wang M, Schaffer RJ. 2009. Co-ordination of early and late ripening events in apples is regulated through differential sensitivities to ethylene. Journal of Experimental Botany 60: 2689–2699.
- Kawaguchi M, Fujioka S, Sakurai A, Yamaki YT, Syono K. 1993. Presence of a pathway for the biosynthesis of auxin via indole-3-acetamide in trifoliata orange. *Plant and Cell Physi*ology **34**: 121–128.
- Kuppusamy K, Walcher C, Nemhauser J. 2009. Cross-regulatory mechanisms in hormone signaling. *Plant Molecular Biology* 69: 375–381.
- Lemaire-Chamley M, Petit J, Garcia V, Just D, Baldet P, Germain V, Fagard M, Mouassite M, Cheniclet C, Rothan C. 2005. Changes in transcriptional profiles are associated with early fruit tissue specialization in tomato. *Plant Physiology* **139**: 750–769.
- Liang X, Abel S, Keller JA, Shen NF, Theologis A. 1992. The 1-aminocyclopropane-1-carboxylate synthase gene family of Arabidopsis thaliana. Proceedings of the National Academy of Sciences of the USA 89: 11046–11050.
- Liu K, Kang B-C, Jiang H, Moore SL, Li H, Watkins CB, Setter TL, Jahn MM. 2005. A GH3-like gene, CcGH3, isolated from Capsicum chinense L. fruit is regulated by auxin and ethylene. Plant Molecular Biology 58: 447–464.
- Morgan M, Anders S, Lawrence M, Aboyoun P, Pagès H, Gentleman R. 2009. ShortRead: a bioconductor package for input, quality assessment and exploration of high-throughput sequence data. *Bioinformatics* 25: 2607–2608.
- Nakagawa N, Mori H, Yamazaki Ki, Imaseki H. 1991. Cloning of a complementary DNA for auxin-induced 1-aminocyclopropane-1-carboxylate synthase and differential expression of the gene by auxin and wounding. *Plant and Cell Physiology* 32: 1153–1163.
- Nemoto K, Hara M, Suzuki M, Seki H, Muranaka T, Mano Y. 2009. The NtAMI1 gene functions in cell division of tobacco BY-2 cells in the presence of indole-3-acetamide. *FEBS Letters* **583**: 487-492.
- Normanly J, Cohen JD, Fink GR. 1993. Arabidopsis thaliana auxotrophs reveal a tryptophan-independent biosynthetic pathway for indole-3-acetic acid. Proceedings of the National Academy of Sciences of the USA 90: 10355–10359.
- Purgatto E, Oliveira do Nascimento JR, Lajolo FM, Cordenunsi BR. 2002. The onset of starch degradation during banana ripening is concomitant to changes in the content of free and conjugated forms of indole-3-acetic acid. Journal of Plant Physiology 159: 1105–1111.

- Roberts JA, Elliott KA, Gonzalez-Carranza ZH. 2002. Abscission, dehiscence, and other cell separation processes. Annual Review of Plant Biology 53: 131–158.
- Ross JJ, Weston DE, Davidson SE, Reid JB. 2011. Plant hormone interactions: how complex are they? *Physiologia Plantarum* 141: 299–309.
- Schaffer RJ, Friel EN, Souleyre EJF, Bolitho K, Thodey K, Ledger S, Bowen JH, Ma JH, Nain B, Cohen D, Gleave AP, Crowhurst RN, Janssen BJ, Yao JL, Newcomb RD. 2007. A genomics approach reveals that aroma production in apple is controlled by ethylene predominantly at the final step in each biosynthetic pathway. *Plant Physiology* 144: 1899–1912.
- Seymour GB, Ryder CD, Cevik V, Hammond JP, Popovich A, King GJ, Vrebalov J, Giovannoni JJ, Manning K. 2011. A SEPALLATA gene is involved in the development and ripening of strawberry (Fragaria × ananassa Duch.) fruit, a non-climacteric tissue. Journal of Experimental Botany 62: 1179–1188.
- Sorefan K, Girin T, Liljegren SJ, Ljung K, Robles P, Galvan-Ampudia CS, Offringa R, Friml J, Yanofsky MF, Ostergaard L. 2009. A regulated auxin minimum is required for seed dispersal in Arabidopsis. Nature 459: 583–U114.
- Stepanova AN, Yun J, Robles LM, Novak O, He W, Guo H, Ljung K, Alonso JM. 2011. The Arabidopsis YUCCA1 flavin monooxygenase functions in the indole-3-pyruvic acid branch of auxin biosynthesis. *The Plant Cell Online* 23: 3961–3973.
- Tivendale ND, Davidson SE, Davies NW, Smith JA, Dalmais M, Bendahmane AI, Quittenden LJ, Sutton L, Bala RK, Le Signor C, Thompson R, Horne J, Reid JB, Ross JJ. 2012. Biosynthesis of the halogenated auxin, 4-chloroindole-3-acetic acid. *Plant Physiology* **159**: 1055–1063.
- Trainotti L, Tadiello A, Casadoro G. 2007. The involvement of auxin in the ripening of climacteric fruits comes of age: the hormone plays a role of its own and has an intense interplay with ethylene in ripening peaches. *Journal of Experimental Botany* 58: 3299–3308.
- Vandenbussche F, Van Der Straeten D. 2007. One for all and all for one: cross-talk of multiple signals controlling the plant phenotype. Journal of Plant Growth Regulation 26: 178–187.
- Vandenbussche F, Vaseva I, Vissenberg K, Van Der Straeten D. 2012. Ethylene in vegetative development: a tale with a riddle. New Phytologist 194: 895–909.
- Velasco R, Zharkikh A, Affourtit J, Dhingra A, Cestaro A, Kalyanaraman A, Fontana P, Bhatnagar SK, Troggio M, Pruss D, Salvi S, Pindo M, Baldi P, Castelletti S, Cavaiuolo M, Coppola G, Costa F, Cova V, Dal Ri A, Goremykin V, Komjanc M, Longhi S, Magnago P, Malacarne G, Malnoy M, Micheletti D, Moretto M, Perazzolli M, Si-Ammour A, Vezzulli S, Zini E, Eldredge G, Fitzgerald LM, Gutin N, Lanchbury J, Macalma T, Mitchell JT, Reid J, Wardell B, Kodira C, Chen Z, Desany B, Niazi F, Palmer M, Koepke T, Jiwan D, Schaeffer S, Krishnan V, Wu C, Chu VT, King ST, Vick J, Tao Q, Mraz A, Stormo A, Stormo K, Bogden R, Ederle D, Stella A, Vecchietti A, Kater MM, Masiero S, Lasserre P, Lespinasse Y, Allan AC, Bus V, Chagne D, Crowhurst RN, Gleave AP, Lavezzo E, Fawcett JA, Proost S, Rouze P, Sterck L, Toppo S, Lazzari B, Hellens RP, Durel C-E, Gutin A, Bumgarner RE, Gardiner SE, Skolnick M, Egholm M, Van de Peer Y, Salamini F, Viola R. 2010. The genome of the

domesticated apple (Malus \times domestica Borkh.). Nature Genetics **42**: 833–839.

- Vrebalov J, Ruezinsky D, Padmanabhan V, White R, Medrano D, Drake R, Schuch W, Giovannoni J. 2002. A MADS-box gene necessary for fruit ripening at the tomato ripening-inhibitor (rin) locus. Science 296: 343–346.
- Wang A, Yamakake J, Kudo H, Wakasa Y, Hatsuyama Y, Igarashi M, Kasai A, Li T, Harada T. 2009. Null mutation of the *MdACS3* gene, coding for a ripening-specific 1-aminocyclopropane-1-

carboxylate synthase, leads to long shelf life in apple fruit. *Plant Physiology* **151**: 391–399.

- Zaharah S, Singh Z, Symons G, Reid J. 2012. Role of brassinosteroids, ethylene, abscisic acid, and indole-3-acetic acid in mango fruit ripening. *Journal of Plant Growth Regulation* **31**: 363–372.
- Zhao Y, Hull AK, Gupta NR, Goss KA, Alonso J, Ecker JR, Normanly J, Chory J, Celenza JL. 2002. Trp-dependent auxin biosynthesis in Arabidopsis: involvement of cytochrome P450s CYP79B2 and CYP79B3. Genes & Development 16: 3100-3112.